

High Power Emitter LED P/N: EF5W1EAF (White)



ATTENTION OBSERVE PRECAUTIONS FOR HANDLING ELECTROSTATIC DISCHARGE SENSITIVE DEVICES

Features

- Long operating life
- Highest flux
- Available in White:2500K-25000K
- Lambertian radiation pattern
- More energy efficient than incandescent

and most halogen lamps

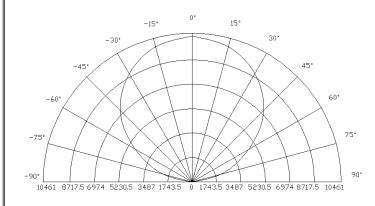
- Low voltage DC operated
- Cool beam, safe to the touch
- Instant light (less than 100ns)
- Fully dimmable
- No UV
- Superior ESD protection
- Eutectic die bonding
- RoHS compliant

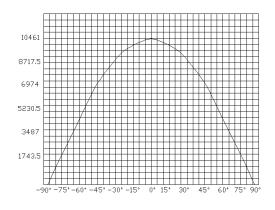


Applications

- Reading lights (car, bus, aircraft)
- LCD Backlights/light Guides
- Fiber optic alternative/ Decorative / Entertainment
- Mini-accent/Up lighters/Down lighters/ Orientation
- Indoor/Outdoor commercial and Residential Architectural
- Cove/Under shelf/Task
- Bollards/Security/Garden
- Portable (flashlight, bicycle)
- Edge-lit signs (Exit, point of sale)
- Automotive Exit (Stop-Tail-Turn,CHMSL, Mirror Side Repeat)
- Traffic signaling / Beacons / RailCrossing and Wayside

Radiation Pattern







Typical Optical/ Elec	trical Characteristics	; @T₁=25℃
i jpioui optioui, Lioo		

Item	Symbol	Condition	Min.	Тур.	Max.	Unit
Forward Voltage	V _F	IF=350mA 3.0		3.8	V	
Reverse Current	I _R	VR=5v 50		50	uA	
50% Power Angle	201/2	IF=350mA	110	140		deg
Luminous Intensity	φv	IF=350mA	76.6			lm
Recommend Forward Current	I _F			350		mA
Chromaticity	Tc	IF=350mA	6000		7000	k
Thermal Resistance, Junction to Case	Rjp	IF=350mA		10		°C/w
Т	he sample	delivers goods	data	1	1	
Item	Symbol	Condition	Min.	Avg.	Max.	Unit
Luminous Intensity	φ _V	IF=350mA				Im
50% Power Angle	201/2					deg
Forward Voltage	V _F					v
Chromaticity	Тс					k
White Color Region		•		-	•	•
ChromaticityCoordinates	X= Y=					

Notes:

1. Tolerance of measurement of forward voltage±0.1V.

2. Tolerance of measurement of peak Wavelength±2.0nm.

3. Tolerance of measurement of luminous intensity±15%.

Absolute Maximum Rating

Item	Symbol	Absolute Maximum Rating	Unit	
Forward Current	١ _F	350	mA	
Peak Forward Current*	I _{FP}	500	mA	
Reverse Voltage	V _R	5	V	
Power Dissipation	PD	1000	mW	
Electrostatic discharge	E _{SD}	±2000	V	
Operation Temperature	T _{OPR}	-40~+80	°C	
Storage Temperature	T _{STG}	-40~+100	°C	
Lead Soldering Temperature*	T _{SOL}	Max. 260℃ for 3sec Max.		

*IFP Conditions: Pulse Width≤10msec duty≤1/10

* All high power emitter LED products mounted on aluminum metal-core printed circuit board, can be lighted directly, but we do not recommend lighting the high power products for more than 5 seconds without a appropriate heat dissipation equipment.


* Re-flow, wave peak and soak-stannum soldering etc. is not suitable for this products.

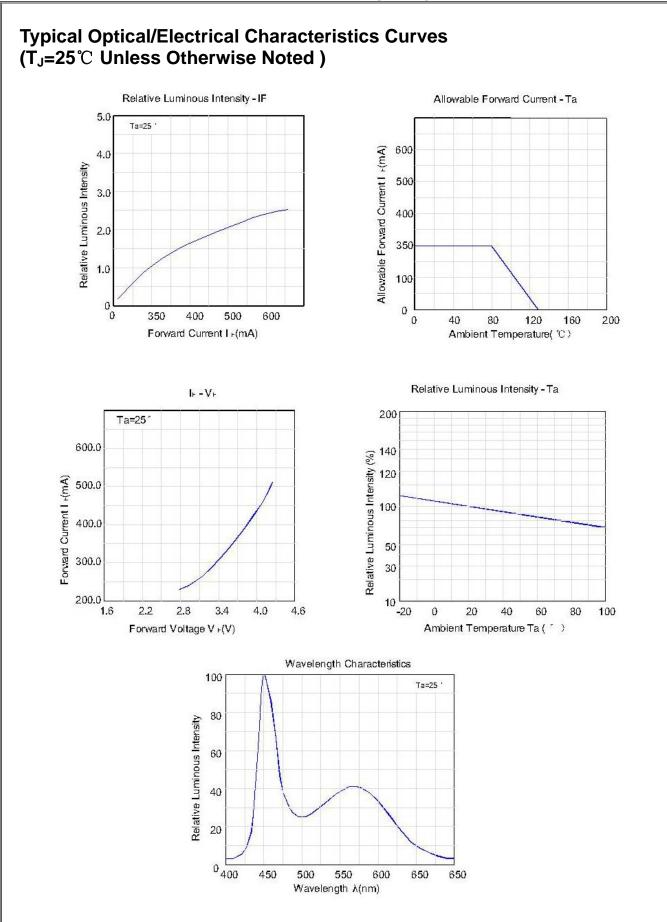
* Suggest to solder it by professional high power LED soldering machine.

* Can use invariable-temperature searing-iron with soldering condition:<260 degree less than 3 seconds.




High Power Emitter LED P/N: EF5W1EAF (White)



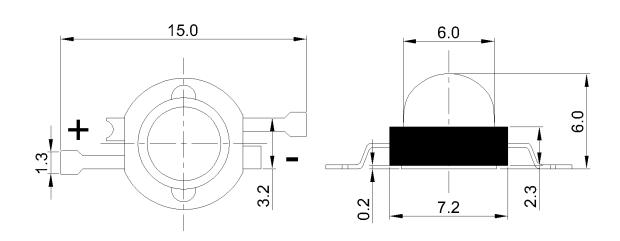




High Power Emitter LED P/N: EF5W1EAF (White)



Package Dimensions



Notes:

- 1. All dimension units are millimeters.
- 2. All dimension tolerance is ± 0.2 mm unless otherwise noted.

Tape Specifications(Units:mm)

