JPC200-12

12V200Ah ▶

Lead carbon series Super carbon technology + deep circulation technology is adopted, which has the advantages of energy and service life. Strong over discharge recovery ability and excellent cycle life in PSoC state. Strong charging acceptance, and the charging time can be shortened by 30%.



Specification

Cells Per Unit	6
Voltage Per Unit	12
Capacity	200Ah@ 10hr-rate to 1.80V per cell@25°C (77°F)
Weight	Approx. 61.5kg (135.6 lbs)
Maximum Discharge Current	2200A (5sec)
Internal Resistance	Approx. 2.8 m
Operating Temperature Range	Discharge: -15° C~50° C (5° F~122° F)
	Charge: -15° C~40° C (5° F~104° F)
	Storage: -15° C~40° C (5° F~104° F)
Nominal Operating Temperature Range	25° C±3° C (77° F±5° F)
Float Charging Voltage	13.5 to 13.8 VDC/unit Average at 25° C (77° F)
Recommended Maximum Charging	60A
Current Limit	
Equalization and Cycle Service	14.4 to 14.8 VDC/unit Average at 25° C (77° F)
Self Discharge	This is Batteries can be stored for more than 6 months at 25°C (77°F). Please charge batteries before using . For higher temperatures the time interval will be shorter.
Terminal	Thread lead alloy recessed terminal to accept M8 bolt
Container Material	ABS(UL 94-HB) & Flammability resistance of (UL 94-
	V0) can be available upon request.



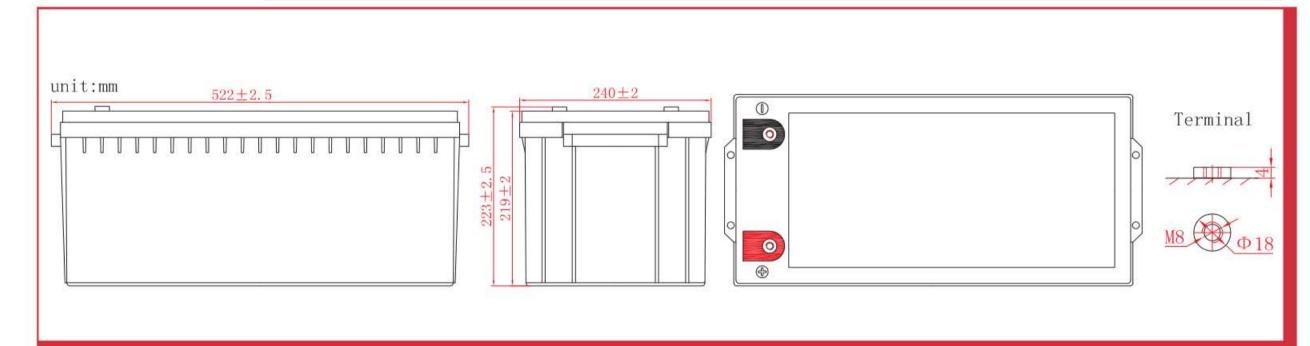




This is-manufactured/RRAA (Absorbent Glass Mat type) batteries are UL-recognized components under UL1989.

This is also certified by ISO 9001 and ISO 14001.

Dimensions: Overall Height (H) Containerheight (h) Length(L) Width (W)
Unit: mm 223±2.5 219±2 522±2.5 240±2



Constant Current Discharge Characteristics Unit: A(25°C/77°F)

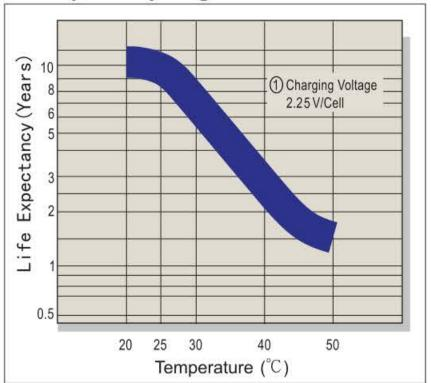
F.V/Time	30min	45min	1h	3h	5h	8h	10h	20h
1.60V	211	155	123	53.6	36.2	24.8	20.5	10.9
1.67V	207	152	121	53.2	36.0	24.6	20.5	10.9
1.70V	204	150	119	52.8	35.8	24.6	20.4	10.9
1.75V	197	146	116	51.8	35.2	24.3	20.3	10.8
1.80V	188	141	111	50.0	34.3	23.9	20.0	10.6
1.85V	176	134	103	45.9	31.8	22.8	19.2	10.3

Constant Power Discharge Characteristics Unit:: W/cell(25°C/77°F)

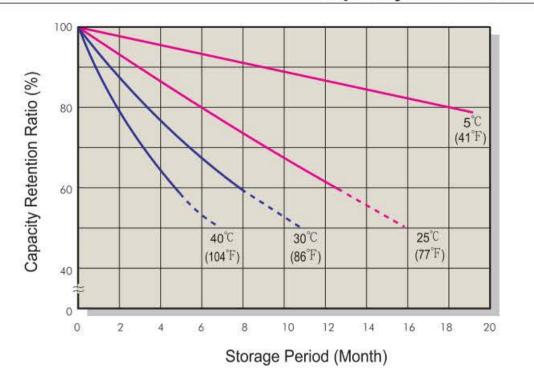
F.V/Time	30min	45min	1h	3h	5h	8h	10h	20h
1.60V	348	260	209	100.6	70.6	48.3	40.4	21.5
1.67V	339	253	206	99.6	70.5	48.1	40.3	21.4
1.70V	329	247	204	98.9	70.2	48.0	40.2	21.3
1.75V	310	235	199	97.0	69.4	47.6	39.8	21.1
1.80V	287	219	194	93.6	67.5	46.7	39.2	20.9
1.85V	257	198	183	86.9	63.4	45.2	38.0	20.3

JPC200-12 12V 200Ah

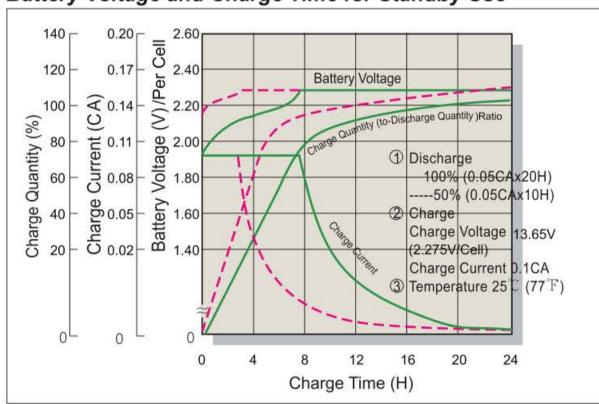
Trickle(or Float)Design Life



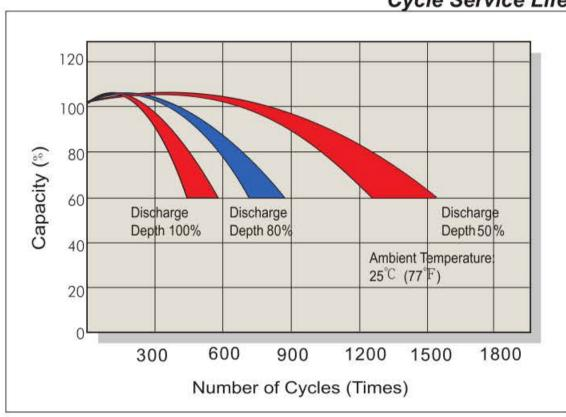
Capacity Retention Characteristic



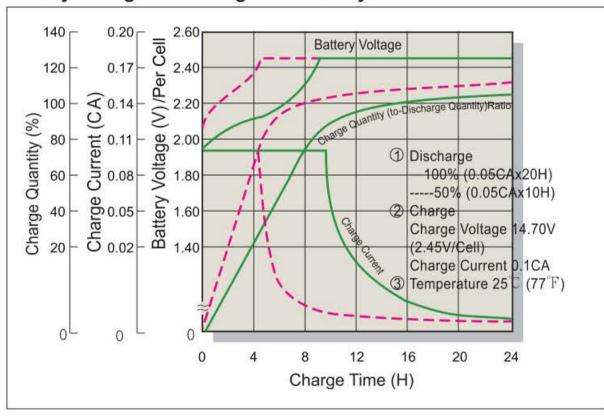
Battery Voltage and Charge Time for Standby Use



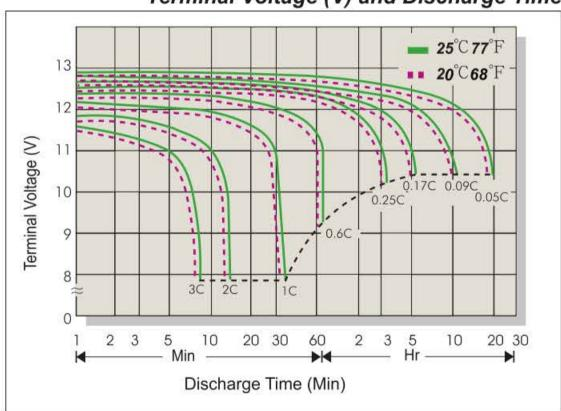
Cycle Service Life



Battery Voltage and Charge Time for Cycle Use



Terminal Voltage (V) and Discharge Time



Charging Procedures

Application	Charge Voltage(V/Cell)			May Chargo Current
Application -	Temperature	Set Point	Allowable Range	Max.Charge Current
Cycle Use	25°C (77°F)	2. 45	2. 40~2. 50	0.250
Standby	25°C (77°F)	2. 275	2. 25~2. 30	0. 25 C

Discharge Current VS. Discharge Voltage

Final Discharge Voltage V/Cell	1.75	1.70	1.65	1.60
Discharge Current(A)	0.2C>(A)	0.2C<(A)<0.5C	0.5C<(A)<1.0C	(A)>1. 0C

Effect of temperature on capacity (10HR)

Temperature	Dependency of Capacity (10HR)
40 ℃	102%
25 ℃	100%
0 ℃	85%
−15 °C	65%

Self-discharge Characteristics

Charge Voltage(V/Cell)	Charge Voltage(V/Cell)
3 Months	91%
6 Months	82%
12 Months	64%